Hydes, D.J., Loucaides, S. and Tyrrell, T. (2010) Report on a desk study to identify likely SOURCES of error in the measurements of carbonate system parameters and related calculations, particularly with respect to coastal waters and ocean acidification experiments. Supplement to DEFRA contract ME4133 "DEFRApH monitoring project". Southampton, UK, National Oceanography Centre Southampton, 53pp. (National Oceanography Centre Southampton Research and Consultancy Report, 83)

http://eprints.soton.ac.uk/170235/

## Definition of alkalinity:

Dickson, A. G., 1981. An exact definition of total alkalinity and a procedure for the estimation of alkalinity and total inorganic carbon from titration data. Deep Sea Research Part A. Oceanographic Research Papers 28, 609-623. Dickson, A. G., 1992. The development of the alkalinity concept in marine chemistry. Marine Chemistry 40, 49-63.

$$\begin{split} A_T &= \left[ HCO_3^- \right] + 2 \left[ CO_3^{2-} \right] + \left[ B(OH)_4^- \right] + \left[ OH^- \right] + \left[ HPO_4^{2-} \right] \\ &+ 2 \left[ PO_4^{3-} \right] + \left[ SiO(OH)_3^- \right] + \left[ NH_3 \right] + \left[ HS^- \right] \\ &- \left[ H^+ \right]_F - \left[ HSO_4^- \right] - \left[ HF \right] - \left[ H_3PO_4 \right] \\ &+ \left[ minor\ bases - minor\ acids \right] \end{split}$$

- Calculations of the carbonate system assume that carbonate alkalinity is a known fraction of the measured TA. This <u>may</u> not be true in some waters relevant to the study of ocean acidification. Organic alkalinity organic matter that reacts with the acid used in the measurement of alkalinity by titration is not accounted for in the calculations.
- Hernandez-Ayon, J. M., et al 2007. Estimating the contribution of organic bases from microalgae to the titration alkalinity in coastal seawaters. Limnology and Oceanography: Methods 5, 225-232
- Hoppe, C. J. M., et al., 2010. On CO2 pertubation experiments: overdetermination of carbonate chemistry reveals inconsistencies. Biogeosciences Discuss., 7, 1707–1726.
- Kim, H.-C., and K. Lee, 2009. Significant contribution of dissolved organic matter to seawater alkalinity, Geophys. Res. Lett., 36, L20603, doi:10.1029/2009GL040271.
- Muller, F. L. L. and Bleie, B., 2008. Estimating the organic acid contribution to coastal seawater alkalinity by potentiometric titrations in a closed cell. Analytica Chimica Acta 619, 183-191.

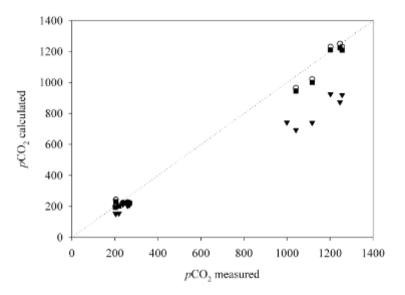


Fig. 2. Calculated pCO<sub>2</sub> from different input parameters (triangles: TA and DIC, circles: TA and pH, squares: DIC and pH) versus measured pCO<sub>2</sub> values.

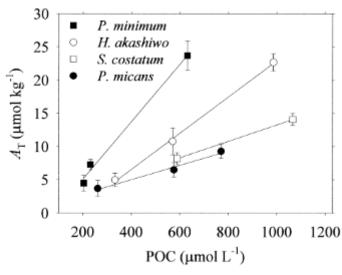
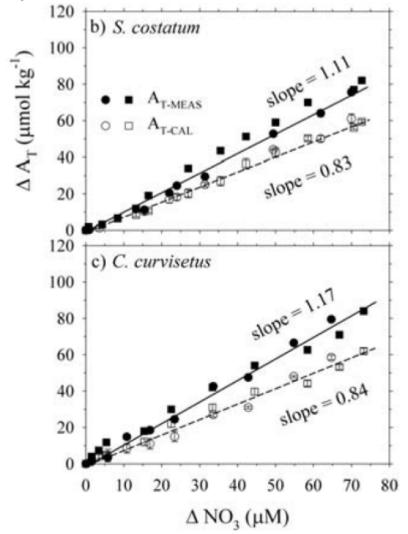


Fig. 5. Measured alkalinity differences ( $\Delta A_{\text{T-PLANKTON}}$ ) between unfiltered seawater containing each of the four cultured phytoplankton species and the same seawater passed through a 0.7- $\mu$ m filter. The solid lines show linear regression plots between  $\Delta A_{\text{T-PLANKTON}}$  and the POC concentration for four phytoplankton species.

**Figure 2.** Increase ( $\Delta A_{T\text{-MEAS}}$  and  $\Delta A_{T\text{-CAL}}$ ) in  $A_{T\text{-MEAS}}$  and  $A_{T\text{-CAL}}$  as a function of nitrate consumption ( $\Delta NO_3$ ) in phytoplankton cultures of (a) *P. minimum*, (b) *S. costatum*, and (c) *C. curvisetus*. The solid and dashed lines show linear regression plots between  $\Delta A_{T\text{-MEAS}}$  and  $\Delta NO_3$  and between  $\Delta A_{T\text{-CAL}}$  and  $\Delta NO_3$ , respectively. Error bars for  $\Delta A_{T\text{-MEAS}}$  (not shown as they are comparable in size to or smaller than the symbols) and  $\Delta A_{T\text{-CAL}}$  were calculated using  $(E_{t+1}^2 + E_t^2)^{0.5}$ , where  $E_{t+1}$  is the error at time t+1 and  $E_t$  is the error at time t.



Reported errors in measurements of TA and the propagated errors in calculated values of other carbonate system variables - pCO<sub>2</sub> and pH around pCO<sub>2</sub> levels of 380 and 1000 ppm

position of soo since root print						
Source	Report	Total	TA	pCO <sub>2</sub>	pCO <sub>2</sub>	рН
of error		С	error	(DIC)	(pH)	(pC0 <sub>2</sub> )
		uM/l	uM/I	380/1000	increase	increase
				decrease		
PIC	Shelf sea [1]	8	<16	26/101	<mark>3/7</mark>	0.003/0.003
Plankton	Cultures [2]	~ 200	<5	9/33	1/2	0.001/0.001
Bacteria	Coastal [2]	<30	<6	10/40	1/3	0.001/0.001
DOC	Cultures [3]	80	80	107/386	14/36	0.013/0.014
DOC	Cultures [4]		<800	338/927	136/351	0.112/0.120
DOC	Coastal [4]		<200	199/646	34/88	0.032/0.034
DOC	Mesocosm [5]		20	32/124	3/9	0.003/0.003

TA - total alkalinity; DIC - total dissolved inorganic carbon, PIC - particulate inorganic carbon; DOC - dissolved organic carbon

380/1000 calculations performed to give final pCO2 concentrations of 380 amd 1000 ppm Errors on direct measuremnts TA  $\pm$  2, DIC  $\pm$  2, pCO2  $\pm$  2, pH  $\pm$  0.005 and annual rate of increase in pCO<sub>2</sub> (+2 pH -0.002)

- [1] Harlay J et al (2010) Progress in Oceanography 86, 317-336.
- [2] Kim HC et al (2006) Limnol. Oceanogr., 51, 331 Š338.
- [3] Kim HC & K Lee, (2009) Geophys. Res. Lett., 36, L20603, doi:10.1029/2009GL040271.
- [4] Hernandez-Ayon, JM et al (2007) Limnology and Oceanography: Methods 5, 225-232.
- [5] Muller FLL. & B Bleie (2008) Analytica Chimica Acta 619, 183-191.

## Impact on UKOARP and related studies

- 1. Area A potentially little impact.
- 2. DEFRA-pH potential problem
- 3. UKOARP cruises need to over-determine the carbonate chemistry when not in open ocean waters.
- 4. UKOARP culture experiments. Measurements of TA in these systems are likely to be effected by the presence of dissolved organic matter.
- 5. Analysis Service needs to take account of likely organic alkalinity inaccuracies.

## Recommendations UKOARP

- 1. All work supported by UKOARP must provide an assessment of error in the data they report for the determination of pCO<sub>2</sub> and pH in their systems.
- 2. Established best practice for measurements must be followed.
- 3. Meta-data must be fully reported (template).
- 4. The UKOARP Analytical Service must measure a third parameter (pH).
- 5. Organic TA error must be assessed